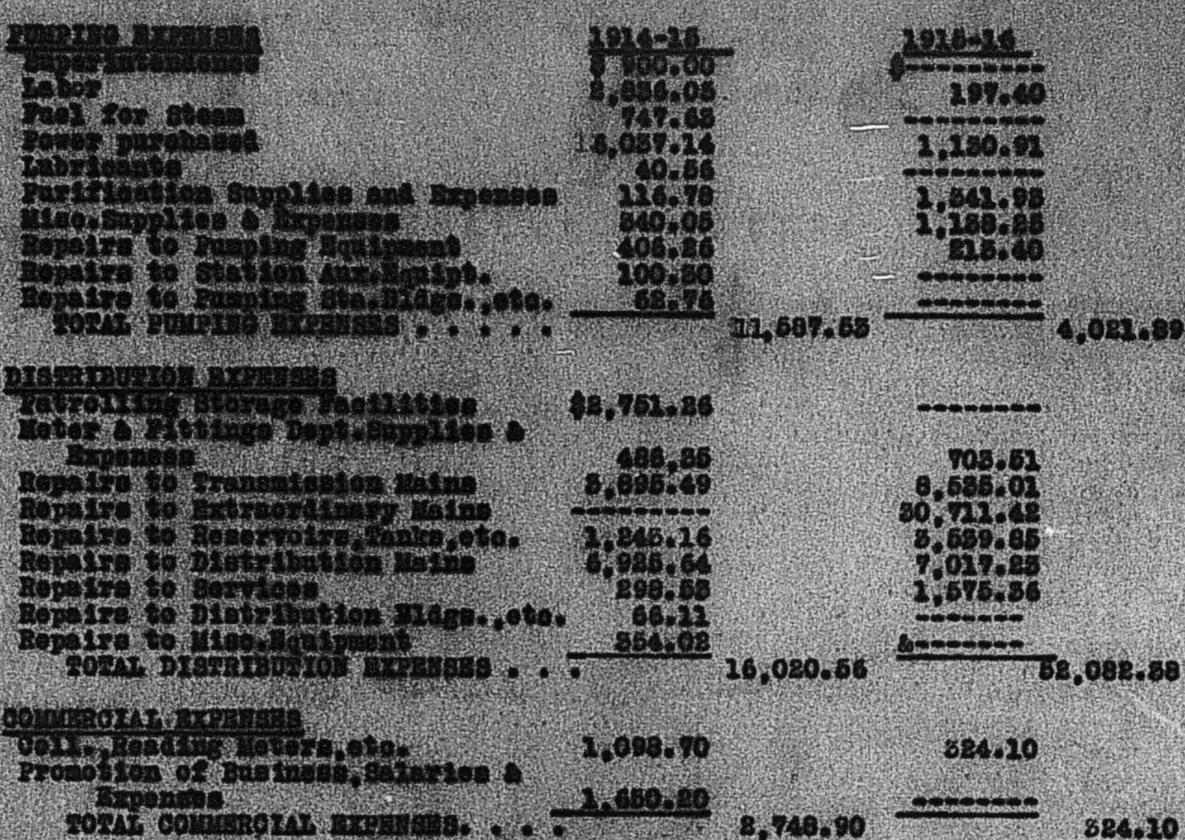

STOWN OF TANK TO THE STOWN OF THE TRANSPORT



 10,017.05 8,677.06 2 614.94 1,287.60

324.10



A second of the second s

COMP (SOUTHER OF A MORE THE DECK

日本日本の構成である自由な影響

 TRETE

16,020.56

a costro CA20NOON

A R M STAR SEL ALS

703-51 butter and the second

and and a book where

58,082.88

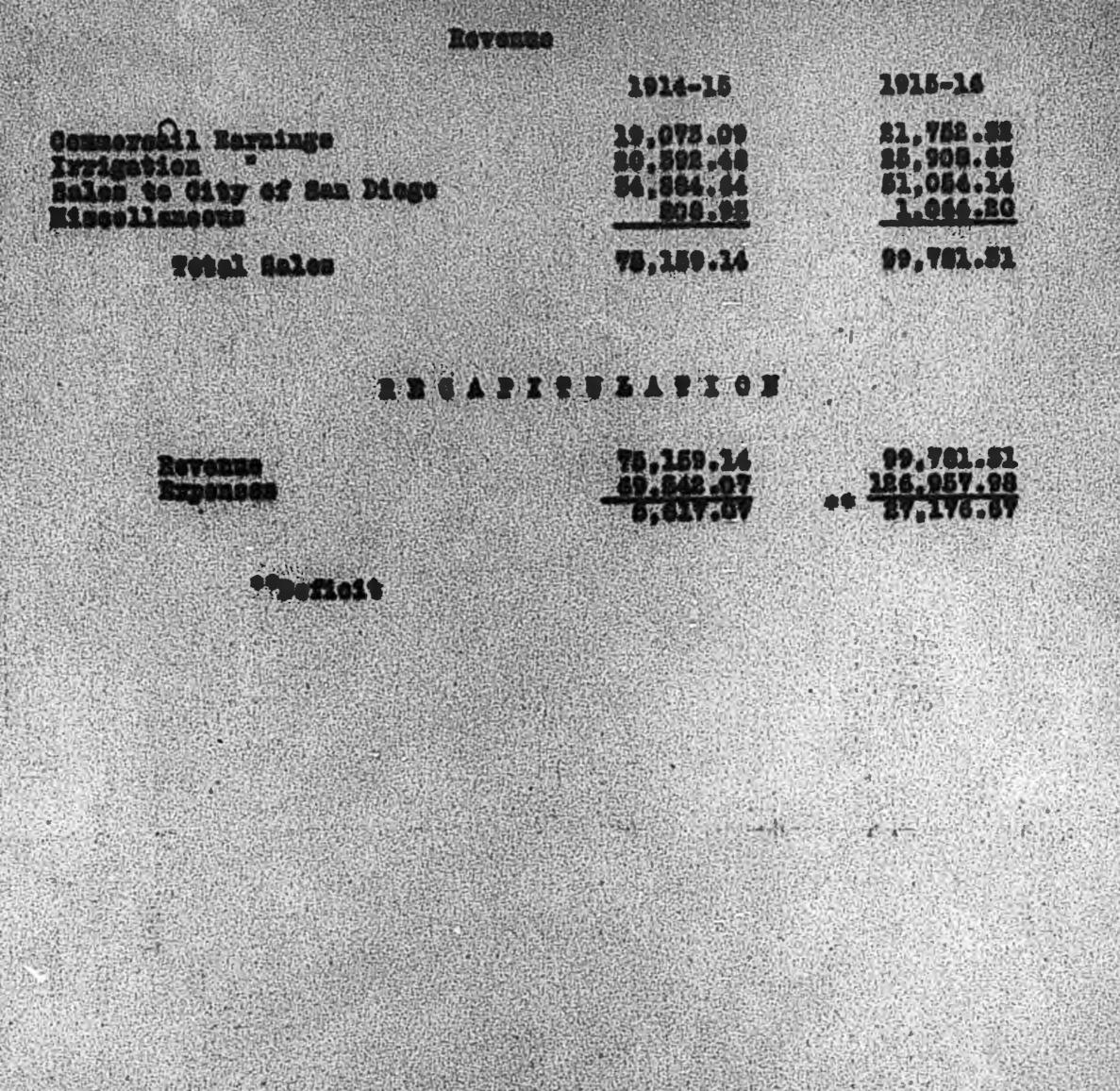
324,10

ne development and provident

324×10

1(1A(1))/A(1)







CHIP ZALY ON THE ZALLER VELLEY VEL

Estimate of cost and depreciation of Physical Structures.

By Constantion Engineers Modification to Date.

Reproduction Annual Accruci Co Cost Depreciation Depreciation	
	b 1
	的一口中, 的 们是一个一个
15 years depresistion 66771	
Additional Capital (Books)	194
202AL 1263616 45079 600781 60	2855

13

and the second second			00		Cale
	f4 Sand Greek	565 3825	230	86 460 792	
	Chocolate	3825 7847	396	792	6465
Diverting	Dam Sundry	7,50	28 230 396 10 80	200	580
South Fork	Stend Plume	750 600 120 450 500	. 80	200 500 18 87 38	5565 6455 550 100 108 485 487 5576
Sand Creek		460		97	Aller
Chocolate		500	17	35	11 A.T.
Shooolato Shooolato Stoo Pt Ma		8750	9 17 500	6375	8576
	这些是这些新生产。 第二章	A A BARREN		· · · · · · · · · · · · · · · · · · ·	
	L DASTROYED	-22807	1214	8455	14558

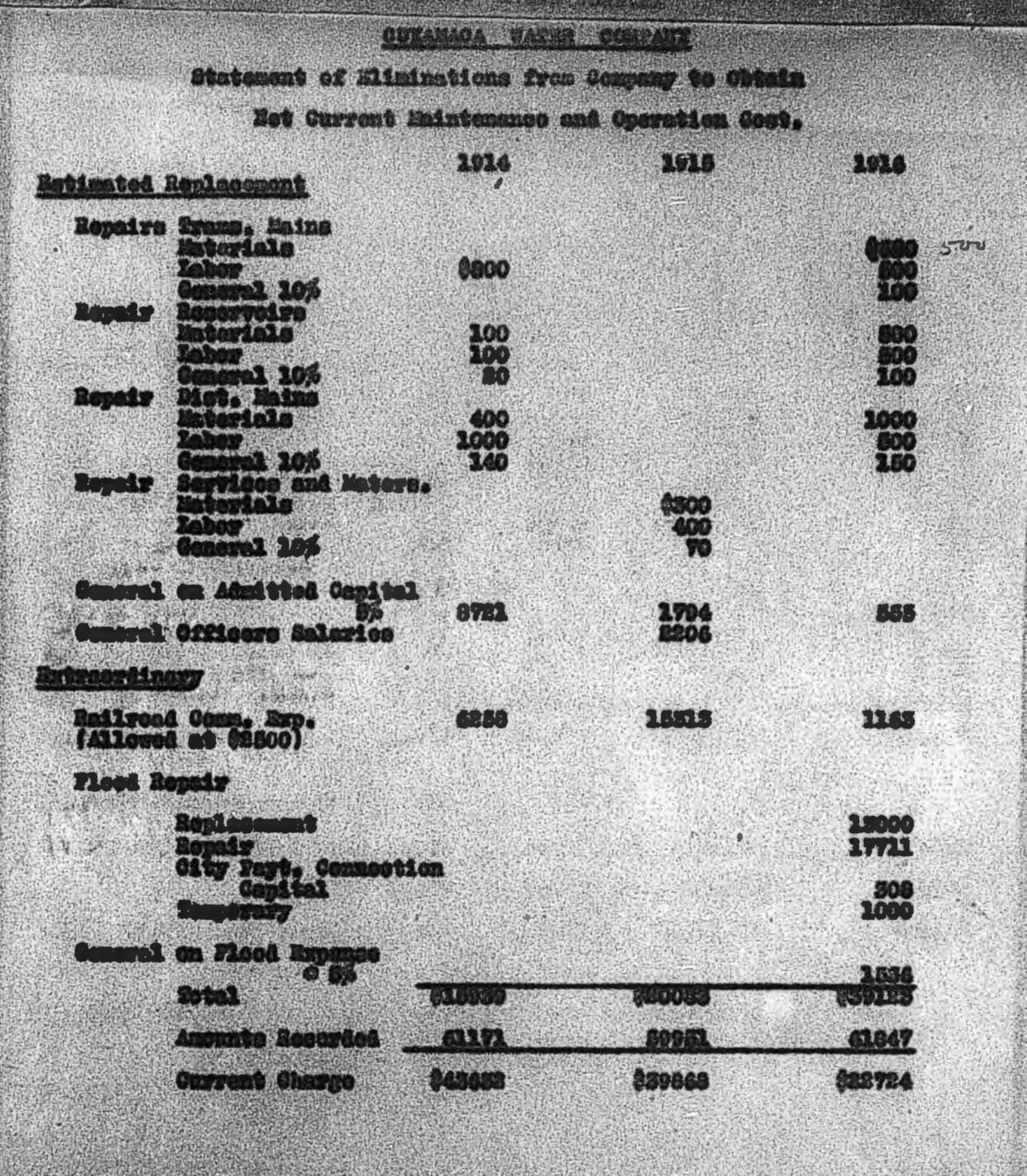
Lood Repair-Replacement

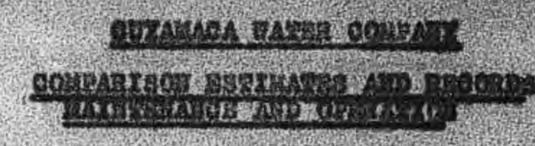
Retroiving and Storing E Divorting Dam Sundry South Fork Diversion Intake Sand Creek Syphon Onosolate 2500 Ft. Sain Flume Solephone Line-Betterment	760 500 150 800 500 8750	10 10 10 16 17 500 500		8000 750 500 150 800 800 800 800 800 800 800 800 800 8
TOTAL ADDED Not Change	\$1.4450- 8887	\$615 601		\$14400 98
RESULTING TOTAL	\$1255289	\$\$4478	\$652326	\$602935
	4 			

24

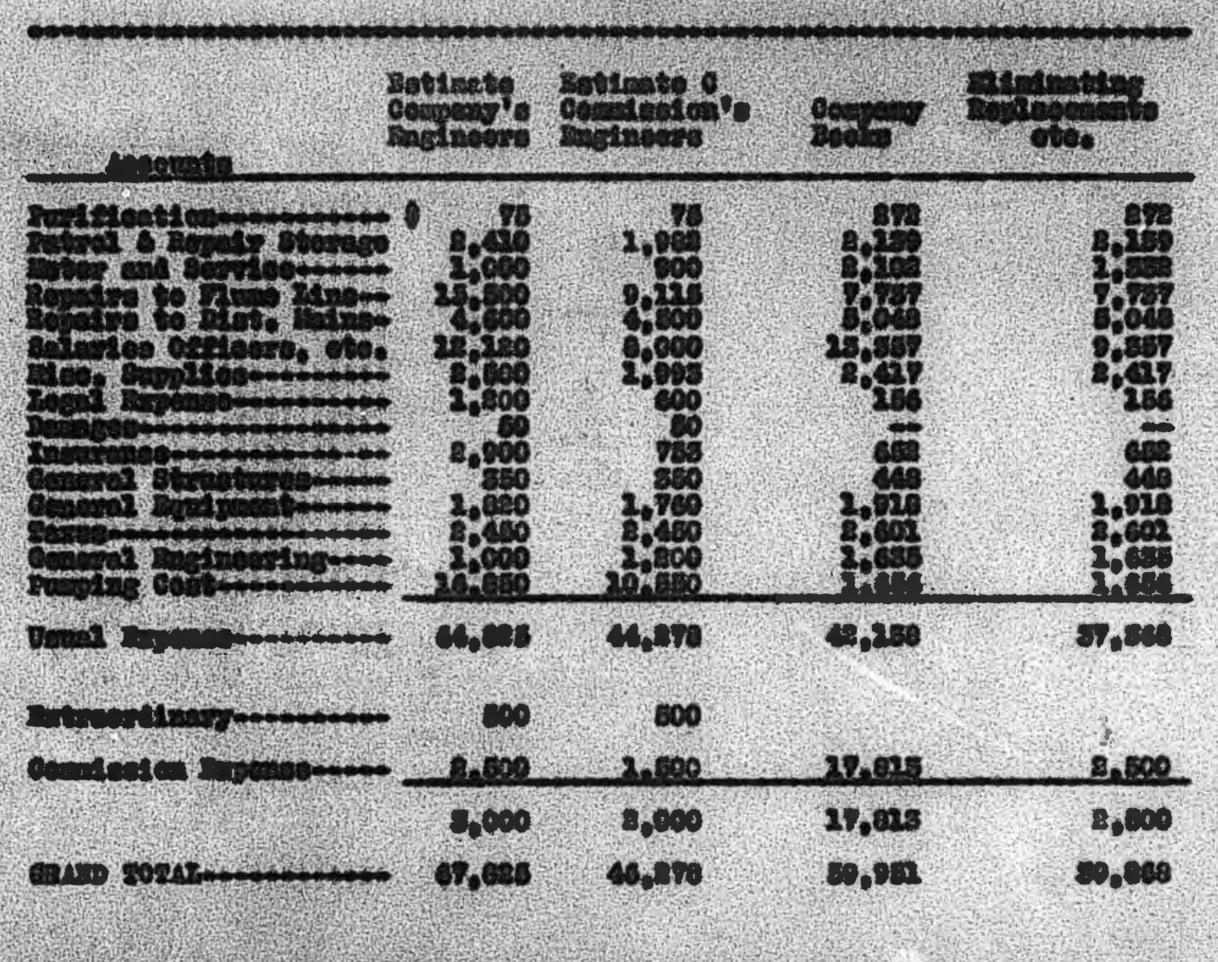
記書が

記言な



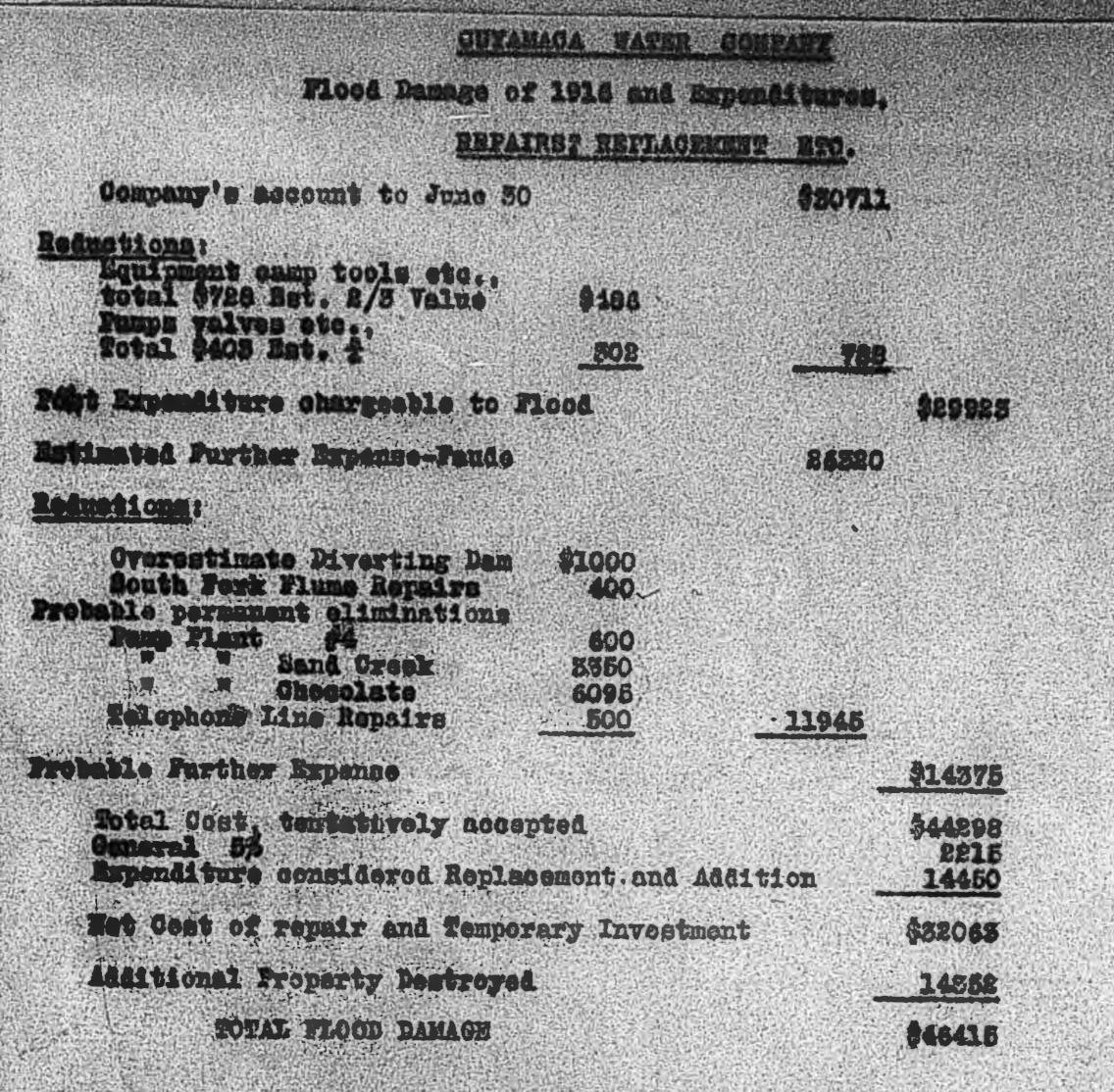







Bahibit for proposes (0,600 courts sation of Coundeston Expense.edded to other column cout to 044,600 - \$1,640 less than provided by 7. Atmospong, Counderlos Engineer.


- **- -**





E 8-6-7 9-10-18 Permine Expense

El Monte Flant ens year in two La Mona Flant /1 ano year in four Greenmont and Miles Flants



Saturolling Storage Sacilities Noter Repair & Supplies Franceissies Ining-Repair-etc Forests Saturoles

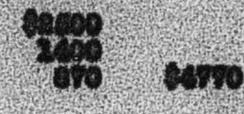
Repair & Cleaning Repair & Cleaning Repair Lining Repairs to Reservoirs, etc. Distribution Mains Norvices Repairs Buildings & Equipment

Total Distribution Cost

A Part of

51-52 Commercial Example

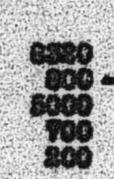
Current of the second of the

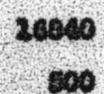


+ 100

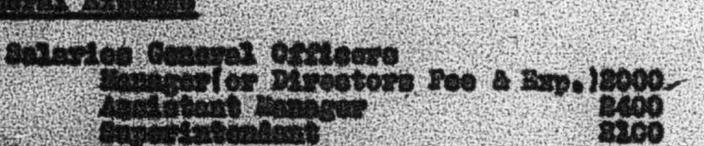








意思協会の







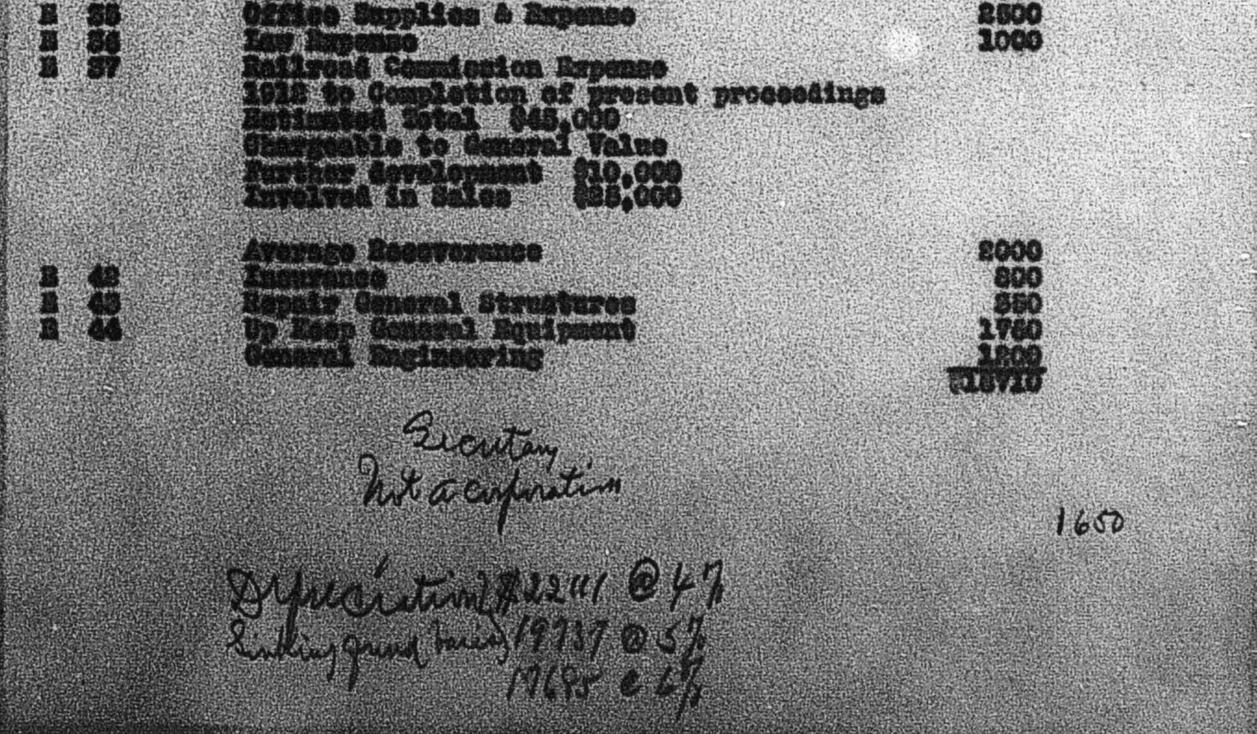
1 23

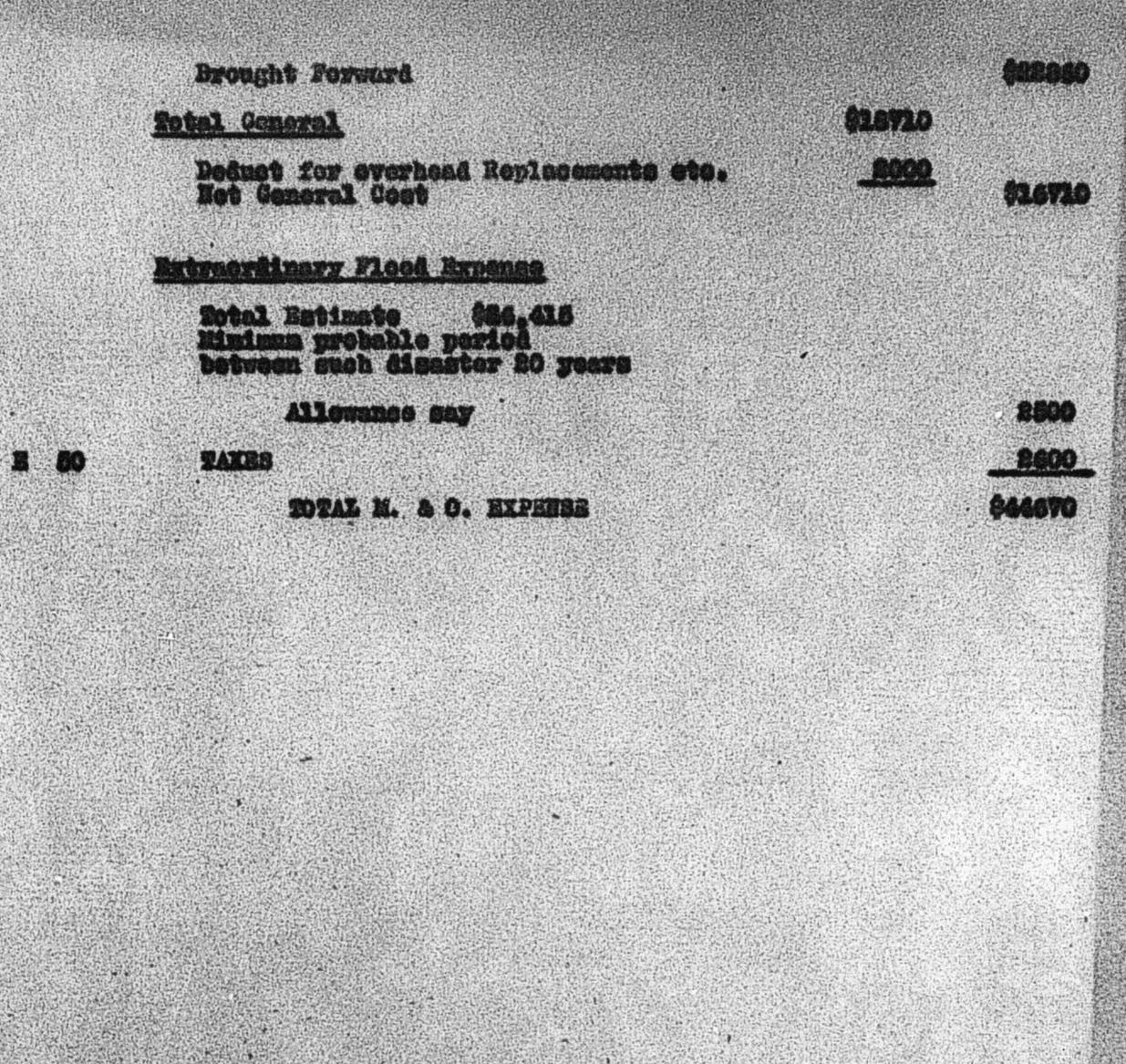
B 8-17

2 19 2 20 2 23

1

10440





on pupperunted Aming

CUYAMACA WATER COMPANY

EXPENSES

1914

Pumping Expenses

	All the state of t
Superintendence	1,355.00
Labor	3,269.55
Fuel for Steam	723.23
Power purchased	5,770.49
Lubricants	42.06
Purification Supplies and Expenses	58.91
Miscellaneous " " "	372.76
Repairs to Pamping Equipment	1,613.81
Repairs to Pumping Station Equip.	103.93
Repairs to Surface source of supply	163.22
Repairs to Pumping Buildings etc.	107.21
	and the second se

Total Pumping Expense

13,570.17

.

Distribution Expenses

Patrolling Storago Facilities Meter and Fittings Dept. Exp. & Sup.	5,220.24 312.76
Repairs to Transmission Mains	174.25
Repairs to Reservoirs etc.	638.72
Repairs to Distribution Mains	6.893.46
Repairs to Services	659.16
Repairs to Distribution Buildings etc.	51.24
Repairs to Miscellaneous Equipment	340.86
	TOOL TOOL

Total Distribution Expenses

14,300.69

Commercial Expenses

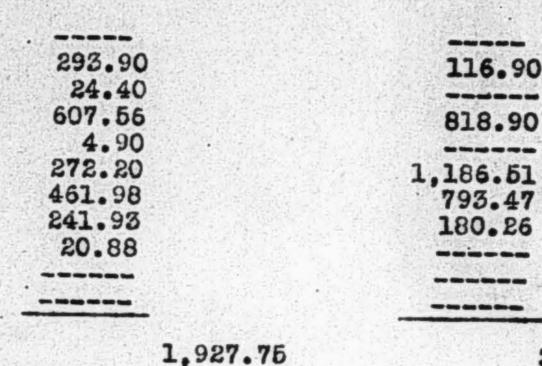
19.2

Collections,	Reading Meters etc. 1,958.23
Promotion of	Business-Salaries & Exp 2.433.87 4,392.10

Forward to page 2

32,262.96

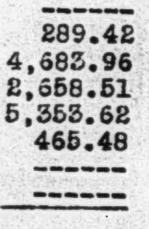
Statement of Operating Expenses and Revenue for years 1914, 1915 and first six months of 1916. Jan. 1 to June 30 1915 1916



3,096.04

436.55 692.91 7,736.54 1,701.95 5,049.01 1,408.71 18.37 81.31

17,125.35



13,450.99

441.15 120.50 35.00 479.15 120.50 -----19,532.25 16,667.53

Brought Forward

1.24	1918	14	22		$f_{\rm c}$	83	-	66	
	3	ż	3	2	6	2		9	6
	۲	~	•	~	-	~	•	•	~

1914

General Expenses

		방화 같은 것은 것을 잘 많은 것을 수 없는 것을 것을 것을 것이다.	
	400.00	10.393.55 2.485.25	4.623.50
	198155	2.417.22	1,421.30
	51.57	156.25	1,287.68
	58.16	17,813.32	2,412.67
	57.50		
Other General Expenses 5	44.96	1.634.95	909.49
Insurance 1,4	53.78	651.59	321.64
Repairs to Gen. Structures	9.15	448.30	127.32
" " Equipment 1,4	17.72	1,817.63	684.16
Taxes 1,5	20.40	2,600.99	1,408.25
Total General Expenses	28,908.44	40,4	19.05 14.4
DEPRECIATION		41,104.00	的。这些是我们的一个问题中的话题。 第二章
			04.00
Extraordinary Expenses (Flood Damage) -			20.711.42
Total Extraordinary Repairs			30,7
TOTAL OPERATING EXPENSES	61.171.40	101.08	5.30 61.8
	and the set of the set		

EVENUE

	Commercial Earnings (Meterod)	20.178.17	
	Earnings from Irrigation	15,475.08	
	Sales to Uity of San Diego	16.046.24	Provide States and Alexandre
1	Miscellaneous Earnings	599.70	

Total Revenue

52,299.19

Sheet 2

1915

19,532.25

16,667.53

1916

467.95

711.42

61,846.90

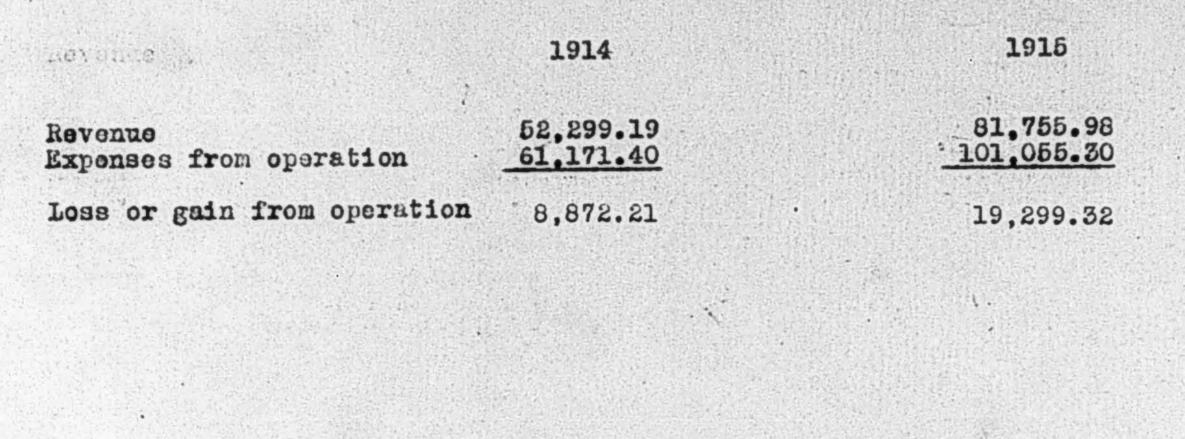
20.323.09 25.178.78 34.884.64 1.369.47

10,154.44 12,739.52 51,054.14 381.46

81,755.98

74,329.56

RECAPITULATION



4

Jan. 1 to June 30

1916

74,329.56 61,846.90 12,482.66

R.R. Commission Exhibit a ruly Maring



Ed Fletcher Papers

1870-1955

MSS.81

Box: 58 Folder: 4

Business Records - Water Companies -Cuyamaca Water Company - State Railroad Commission - Exhibits: Fiscal comparatives



Copyright: UC Regents

Use: This work is available from the UC San Diego Libraries. This digital copy of the work is intended to support research, teaching, and private study.

Constraints: This work is protected by the U.S. Copyright Law (Title 17, U.S.C.). Use of this work beyond that allowed by "fair use" requires written permission of the UC Regents. Permission may be obtained from the UC SanDiego Libraries department having custody of the work (http://libraries.ucsd.edu/collections/mscl/). Responsibility for obtaining permissions and any use and distribution of this work rests exclusively with the user and not the UC San Diego Libraries.